Child Protection Training

HSU Camps require all camp workers to take child protection training. If you are not a current employee or student worker of Hardin-Simmons University, then you will have to complete this training using the link and instructions below.

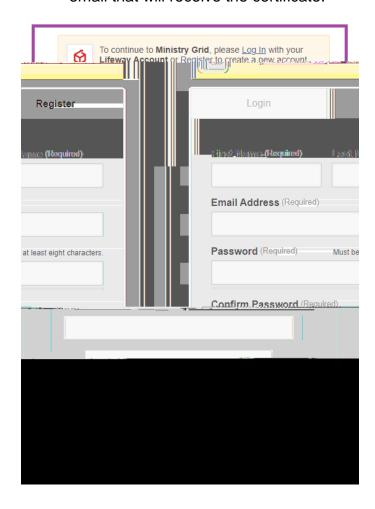
1. Copy and paste this URL link: https://ministrygrid.lifeway.com/#/login?route=redeem-invite%2FMDVQ%2FVCDJ

After you use the above link, the page should look like the picture below.

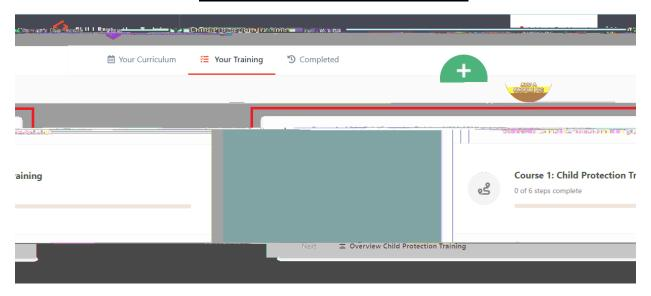
2. Click on Register to create an account




- 3. Enter your information to register for the account to take the online training.
 - a. Please use an email you will remember. After this course is completed, this is the email that will receive the certificate.



- 4. The system will log you in after you create an account.
 - a. Click on the Course 1: Child Protection Training



- 5. The Course has 4 Videos, a PDF (optional) and the Assessment.
 - a. You will have to watch the entire video in order to continue to the next section and unlock the Assessment.
- 6. The screenshot below is the "Overview Page" > click Complete to continue to Video 1.

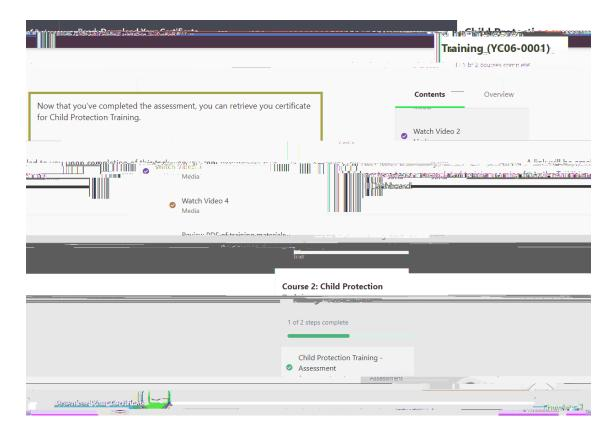


7. After you watch all 4 videos. Click Complete

9. <u>Course 2: Child Protections Training</u> — <u>Assessment</u> — click "Start" to take the Assessment.



10. After you finish the Assessment, the following message will show for you to download your certificate.



- 11. Click on Complete and go to your dashboard.
 - a. Click <u>Download Certificate</u> and send to the Payroll Office.
 - b. Or forward the certificate that is emailed to you to the Payroll Office at payroll@hsutx.edu.

Please contact the Payroll Office if you run into any issues completing this required training in order to work an HSU Camp at (325) 670-1900 or payroll@hsutx.edu.